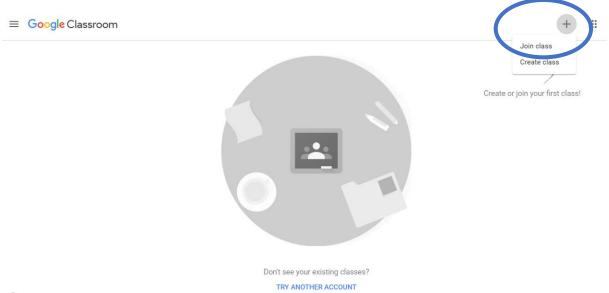
Join a class as a student

To use Classroom, you need to sign in on your computer or mobile device and then join classes. Then, you can get work from your teacher and communicate with your classmates. When you join a class on one device, you're enrolled in that class on all devices.

How to join a class

Go to classroom.google.com and sign in with your @gmail.com account. If you don't have one, you need to create account.



0

• Join a class with a class code—use this code to add yourself to the class. Your teacher might give you the code while you're in class. You can also check sfl.karabuk.edu.tr "announcements", "Google classroom lists" to find your class code.

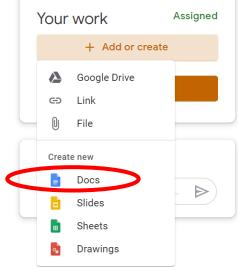
Join class	
Ask your teacher for the class code, the enter it here.	n
Class code	
Cancel J	oin

When you have joined your class, you can see a similar screen like the one below. You can see your assignments.

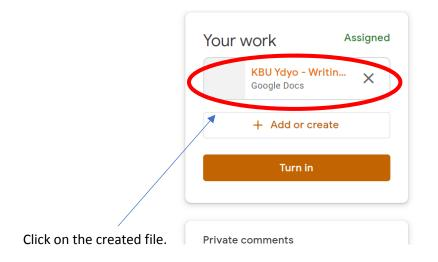
Y12 SFL Prep	,	
/pcoming ue Tuesday	Share something with your class	
Vriting Task 1 View all	tugba akbas posted a new assignment: Writing Task 1 2:28 PM	:

Ê	Due Mar 24	100 1-1-	Vaurauark	Assigned
	Writing Task 1	100 points	Your work	
	🐞 tugba akbas 2:28 PM		+ Add	or create
\star	"Schools should go online to teach courses." What do you think of this? Write a short opinion paragraph. Remember reasons etc. to support your opinion. (At least 100 words.)	er to give examples,	Mark a	as done
	Class comments Add class comment		Private comments Add privat	ie comment 🕨

Select "Docs" and write on google doc online. DON'T ADD FILES FROM YOUR COMPUTER.



Then click on the doc.



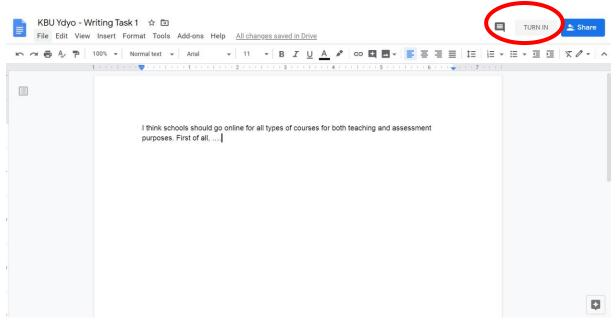
The document will open. Now you can write your task. When you finish writing, click on "Share".

	00% 🗸 Normal text 👻 Arial 🖤 11 👻 B 🖌 U A 🖋 GD 🖪 🗖 🗸 🧮 🚍 🚍	
1		· · · 7 · · · 1
]		
	I think schools should go online for all types of courses for both teaching and assessment	
	purposes. First of all,	

Select your teacher's gmail account and click on "Send". In that way, your teacher can write notes on your task and give you feedback.

eople	
tavciakbas@gmail.com × Add more people	e
Add a note	
nared with tugba akbas and one group	Notify people 🗹

Then, click on "Turn in" to send your assignment.



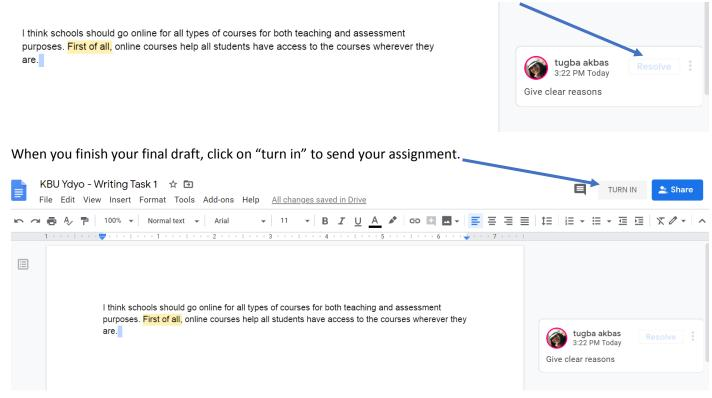
You should see that screen: "turned in".

KBU Ydvo	- Writing Task
Google Doc	-
Google Doc	S

Your teacher will give you feedback on your first draft. Click on the doc to view your feedback and rewrite your task.

oints	Your work	Assigned
		^{itin} ×
amples,	+ Add or cre	ate
	Turn in	
	1 private comment	
	1 private comment	
	tugba akbas 3:20 You should rewrit	

As you edit, you can click on "Resolve" to make sure you make the necessary changes.



You should see "turned in". You can also write comments and/or questions in the comment part.

Ê	Due Mar 24 Writing Task 1 100 points	:	Your work Turned in	
	🗑 tugba akbas 2:28 PM		KBU Ydyo - Writing Task 1 Google Docs	
	"Schools should go online to teach courses." What do you think of this? Write a short opinion paragraph. Remember to give ex reasons etc. to support your opinion. (At least 100 words.)		Unsubmit	
	Class comments		1 private comment	
	Add class comment		tugba akbas 3:20 PM You should rewrite your paragraph by adding more details.	
			Add private comment	

If you have any problems/questions, please ask your teacher via classroom.google or during the online lessons.

-HOW TO SEND VOCABULARY JOURNAL

You can send your weekly vocab journal in two ways.

A. If your google class instructor assign vocab journal as a task, follow the steps described above.

B. If your google class instructor does not assign, create your document and save it in your google class.

1.	Click on		Akış S	ınıf Çalışmaları	Kişiler
				2	
2.	Then click on	Sınıf Çall şməları	Kişiler		
	وَ Calışmalarımı göster		💼 Google Takvii	Sinif Drive I	klasörü
	Tüm sınıf çalışmalarını burada görün	tüleyin			

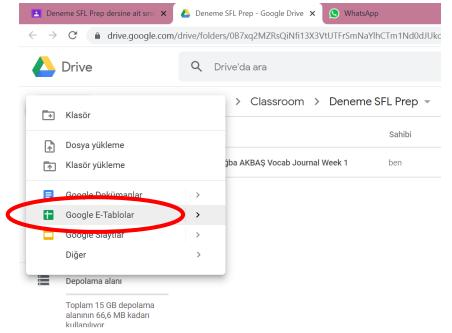
3. You will be in Google class drive page. Click on "New" to create your document.

	Drive	Q Drive'da ara
(+	Yeni	Drive'ım > Classroom > Deneme SFL Prep -
	Drive'ım	
0	Benimle paylaşılanlar	
\bigcirc	En son	
Δ	Yıldızlı	
Ū	Çöp kutusu	
	Depolama alanı	
	Toplam 15 GB depolama alanının 66,6 MB kadarı kullanılıyor	
	Depolama alanı satın al	Dosyaları buraya sürükleyip bırakın veya "Yeni" düğmesini kullanın.

4. You can select GoogleDocs to work on a word file. Name the document (Name surname and week number). You can also add a table.

	+					
Tuğba AKBAŞ Vocab Journa Dosya Düzenleme Görünüm E		Eklentiler Yardım	<u>Tüm değişiklikler D</u>	rive'a kaydedildi		û Paylaş
🗠 🛥 🖶 🎝 🏲 🛛 100% 👻 Norma					E - Œ Œ X ·	
← Dokümana eklediğiniz başlıklar burada görünecek.						
			Ψ			

5. You can also select Google excel file.



Name the document- your name surname week number.

	Deneme SFL Prep	dersine ait sınıf $ imes $	📔 📤 Deneme SF	L Prep - Google Driv	e 🗙 🚹 Tuğb	a Akbaş Vocabular	y Journal 🗙
\leftarrow	→ C 🌘	docs.google.com	/spreadsheets/c	d/1_3Vyzq9C1EaFv	vnKF6HOTvxR8IE	BjIZNExwM1NaX	RGXf0/edit#
	Tuğba A Dosya Dü	kbaş Vocabul	•	Veek 1 🕁 🖪		/ardım <u>Tüm d</u>	<u>eğişiklikler</u>
F		100% 👻 YTL	% .0 .00 12	23 ▼ Varsayılan .	👻 10 👻	B <i>I</i> \$	A À.
fx	Word						
	А	В	С	D	E	F	G
1	Word	Parts of speech	Meaning				
2							
3							
4							
5							
6							
7							
8							
q							

6. Google docs or excel, when you finish your work, you can close the document. You will see your work in the drive file. That means you have saved your file and your instructor can see it.

	Drive	Q Drive'da ara	•
+	Yeni	Drive'ım > Classroom > Deneme SFL Prep -	
4	Drive'ım	Ad ψ Sahibi	Son değiştirilme tarihi
		Tuğba Akbaş Vocabulary Journal Week 1 ben	11:56 ben
90	Benimle paylaşılanlar	_	
J	En son	Tuğba AKBAŞ Vocab Journal Week 1 ben	11:49 ben
☆	Yıldızlı		
Ū	Çöp kutusu		